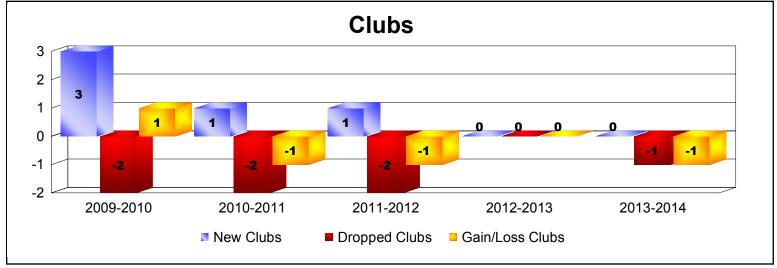
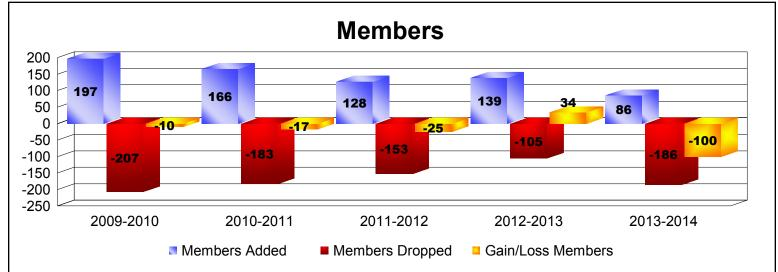
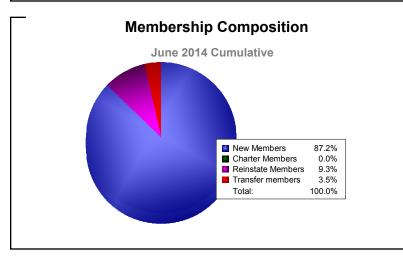
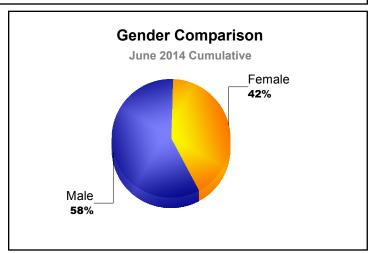
District R 3 As of June 2014 Cumulative

Year	New Clubs	Dropped Clubs	Gain/ Loss Clubs	New Members	Charter Members	Reinstate Members	Transfer Members	Total Member Added	Total Members Dropped	Gain/ Loss Members
2009-2010	3	-2	1	105	60	25	7	197	-207	-10
2010-2011	1	-2	-1	126	34	5	1	166	-183	-17
2011-2012	1	-2	-1	96	27	4	1	128	-153	-25
2012-2013	0	0	0	132	3	4	0	139	-105	34
2013-2014	0	-1	-1	75	0	8	3	86	-186	-100
Average	1	-1	0	107	25	9	2	143	-167	-24









MBR0065 Page 1 of 1 9/2/2014 12:32:42PM